

SsangYong Motor Company

12th floor, Poonglim building 823, Yeoksam-dong, Gangnam-gu, Seoul, 135-784, Republic of Korea

Phone: 82-2-3469-2096 Fax: 82-2-3469-2285

Official Website: www.smotor.com

Official Facebook **f**:

www.facebook.com/ssangyongglobal

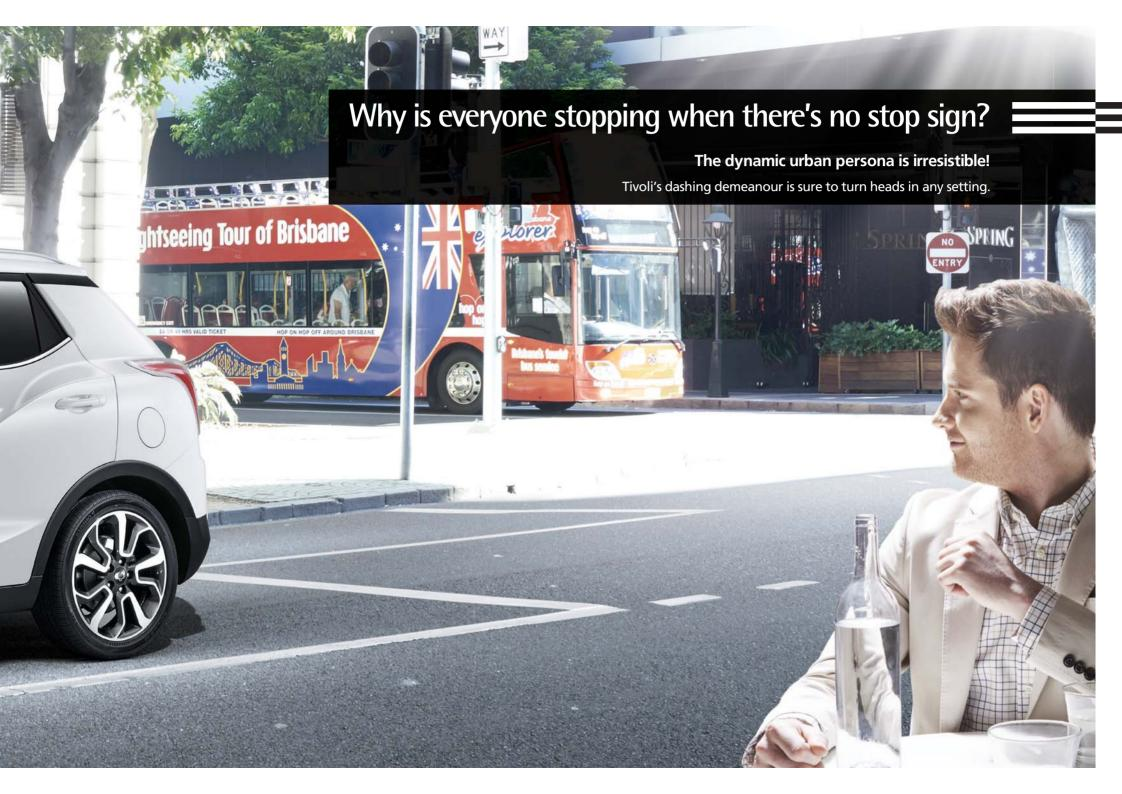
Some of the equipment shown in this brochure is optional and may not be available on all models or in all markets. All specifications are subject to change without notice. Please contact your local dealer for the latest information.



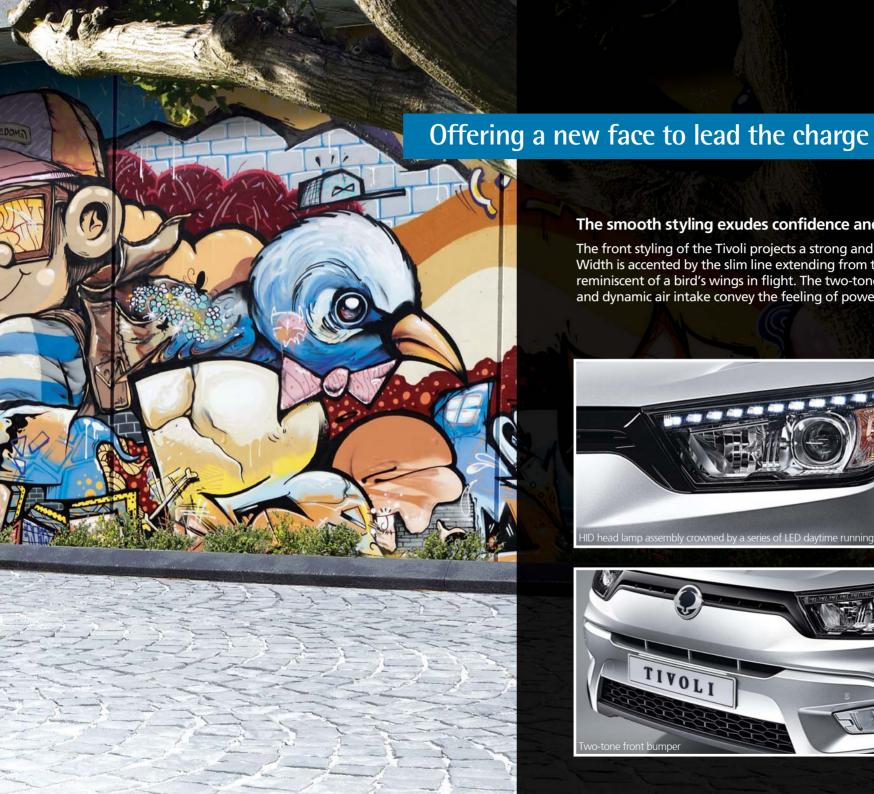












The smooth styling exudes confidence and excitement

The front styling of the Tivoli projects a strong and purposeful sense. Width is accented by the slim line extending from the grille to the headlamps, reminiscent of a bird's wings in flight. The two-tone front bumper and dynamic air intake convey the feeling of power.





Sporting, side view

The profile is where the styling starts

The A-Pillar and wide C-Pillar are garnished in glossy black, while a continuous line of chrome unifies the look front to rear.









Presenting balance and accessibility behind

Tivolis rear section puts the finishing touch on a confident and youthful look.

The tail-lamp assemblies seamlessly unite the side with back, while the rear bumper provides a solid base with an expansive tailgate resting above and a rear fog lamp centrally embedded below.

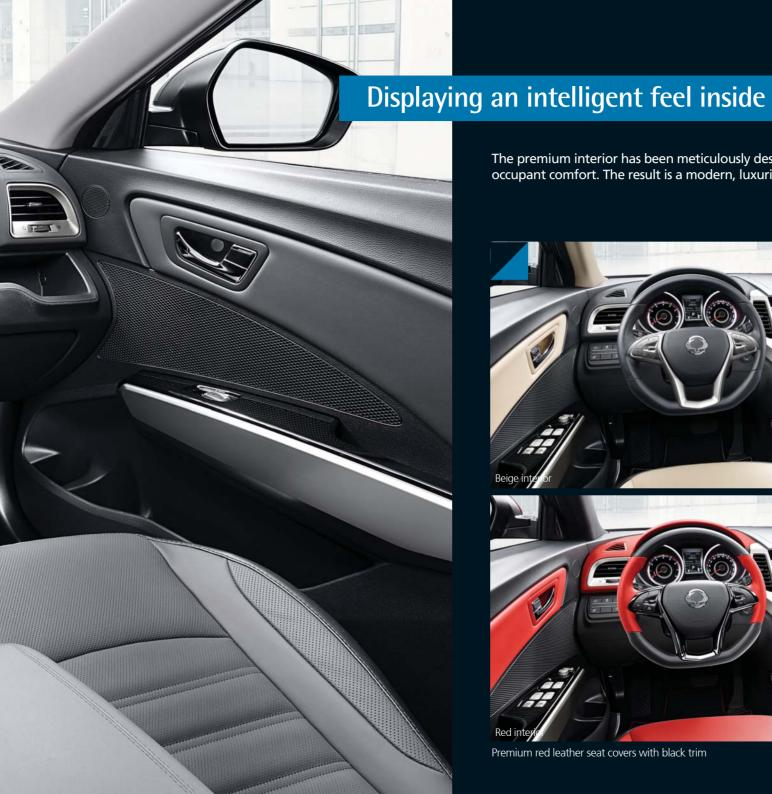












The premium interior has been meticulously designed for maximum efficiency, space utilisation and occupant comfort. The result is a modern, luxurious and surprisingly roomy cabin for a compact SUV.





Premium red leather seat covers with black trim



Personalise your mood, operate with ease

The sporty D-shaped steering wheel is ergonomically designed for optimal grip, while the premium leather covering provides a superior tactile feel and can be heated for greater comfort on wintry days. The cylindrical instrument cluster sharpens driver focus and enhances driving pleasure. The driver's seat is ventilated with a fan adjustable to two settings for greater comfort.

Unique to this class, the cluster illumination can be set to any of six subtle background colours: red, blue, sky-blue, yellow, white, and black.





Super-vision cluster



RED



YELLOW



6 gauge backlight colours

Navigation by TOMTOM®



Sporty D-cut steering wheel with heating





Bluetooth hands-free and audio



HDMI terminal for a portable 7" colour display



Centre fascia

Built-in variability for maximum comfort and utility

The seat materials and functions have been carefully selected to create the sports car look and feel. All recline and are adjustable; the premium seat covers feel great and the quilt stitch design imparts an exclusive air. Two colour packages are available, each providing a distinctive interior ambience aimed at younger vehicle owners. The leather seat covers, colour trim, and centre armrest come in either red or beige, while the metallicgrain has a glossy finish.









Hidden storage and seating configurations galore

Tailor your interior space to fit your needs

The spacious (423-litre) cargo bay can accommodate three full-sized golf bags, and the second seat row folds completely flat or 60:40 for even more carrying capacity. The rear seats are inclined 27.5° and the virtually flat floor adds to passenger comfort on long trips.

The Tivoli provides numerous storage spaces around the interior, including a centre console large enough to carry a tablet PC, glove box with inner tray, open tray and luggage tray. The side pockets on all four doors are large enough to hold a 1.5-litre bottle.



Seating variations









Normal 2nd row folded 40% flat 2nd row folded 60% flat 2nd row folded completely flat






A wide choice of vivid exterior colours

Make your own statement on how the ideal SUV should look.

With the younger owner particularly in mind, Tivoli comes with a choice of eight exciting exterior colours along with five two-tone body and roof colour combinations to ensure style individuality. Colour selections are matched with either black or white 18" diamond-cut alloy wheels.



Outside mirror with turning signals

18" diamond-cut alloy wheels (Sliver)

(Grand White)

Outside mirror with turning signals

18" diamond-cut alloy wheels (Black)

(Silent Silver)

^{*} The two-tone option is market specific. Check with the dealer in your area.



Extending the boundaries with new technologies

Power up your motoring!

Tivoli's new power train is compact, efficient and reliable, with choice of Euro VI-compliant petrol and diesel engines. NVH is superb. The petrol-powered e-XGi160 features a variable induction manifold system that automatically adjusts intake tract length to engine rpm and load. Performance is especially enhanced at medium and high speeds. The diesel e-XDi160 delivers maximum torque at low speed and optimal performance at low and medium speeds, where most everyday driving is done. A fifth-generation electronic variable-geometry turbocharger maximises fuel efficiency.

e-XGi 160 Petrol engine



Max Power 128ps/6,000rpm
Max Torque 160Nm/4,600rpm

e-XDi 160 Diesel engine

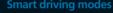


Max Power 115ps/3,400~4,000rpm
Max Torque 300Nm/1,500~2,500rpm



A Idle stop & go system

The idle stop & go, or ISG, minimises needless ticking over while the vehicle is at a standstill, improving fuel economy in stop-and-go city driving.



One of three different Smart driving modes can be activated with the flip of a control switch to adjust the engine output to specific driving and road conditions, resulting in smoother and more confident operation.



Eco

Eco mode is used generally to reduce fuel consumption.

Power

Power mode is switched on when moving into the passing lane, increasing engine torque for passing other vehicles with ease.

Winter

Winter mode allows the vehicle to start out in second gear, helping to prevent the tires from slipping on icy surfaces.



6-speed manual transmission (with gear-shift indicator)



AISIN 6-speed automatic transmission



Cruising in your own style

McPherson struts and springs in the front provide comfort and operational stability at high speed. In the rear, a light yet durable torsion beam suspension system with rear-mounted springs delivers great ride quality. With Smart Steer the driver can adjust steering wheel resistance to fit changing driving conditions, while the electronically-controlled AWD system improves traction on inclines as well as wet or icy roads. The AWD option includes multilink independent suspension in the rear, allowing the opposing wheels to move autonomously and distributing road shock to multiple lateral arms. This makes handling and ride comfort superb under all conditions.

Smart Steering



The driver can choose among three different steering wheel sensitivity modes to provide just the right degree of responsiveness for specific operating conditions.



Sport

Sport mode boosts steering responsiveness at high speed to ensure maximum operational control and precision.



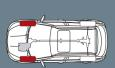
Normal

Select the Normal mode to maintain the regular amount of steering wheel effort when driving at medium and high speeds.

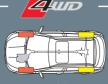


Comfort

The Comfort mode makes easy work of steering maneuvers when parking or going at low speed.

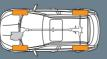


Mostly **2WD**



4WD

for better stability




50:50 torque distribution

Active AWD system

When the AWD system is engaged, 60% of the power goes to the rear wheels, and 40% to the front. The system works in tandern with various sophisticated subsystems and a specially-designed chassis to provide off-road performance that is smooth, comfortable and confident.







Putting your family first with unparalleled safety specifications

The Tivoli is built to an extremely high level of strength and safety, with 71.4 percent of the body construction consisting of high-strength steel, of which some 40 percent is advanced high-strength steel. To minimise collision impacts, ten key areas of the vehicle have been reinforced with hot-formed steel, which increases the steel's impact resistance to 1,500Mpa, as opposed to just 280Mpa for plain steel.





The electronic stability programme monitors road conditions and vehicular status constantly, adjusting engine output and braking whenever the driver is about to lose control. The ESP integrates the antilock brake system, active rollover protection, anti-slip regulation and brake-force assist to improve the Tivoli intervention capabilities.



- 1. Driver's frontal airbag
- 2. Driver's knee airbag
- 3. Front passenger's frontal airbag
- 4. Side airbags in the front row (left and right)
- 5. Curtain airbags (left and right)



Hill start assist (HSA)

Braking Distance

Large disc brakes front and back perform superbly under diverse driving conditions.




Disc brakes (Front: ventilated disc / Rear: disc)




Outside parking sensors and camera in rear



Ultra-high-tensile steel plate at ten key points in the frame to further enhance occupant safety.







Special additions that make driving easier and more fun



Audio remote control on steering wheel





Cluster with 3.5" trip computer



Navigation system with 7" display



Multimedia system with 7" display



Features for the driver

2-DIN audio system with MP3 player and iPod / iPhone connector (with RDS)



AUX

USB and HDMI ports / USB and Aux. ports



Dual-zone fully automatic air-conditioner



Recallable air-conditioning settings



Fully automatic air conditioning with dual zone, temperature sensor and digital display



Rain sensing and automatic light control unit



Mood lamps



Headlamp control and automatic washer switches



Smart key system & folding key

Storage spaces that keep things orderly and within reach



Interior Colours









Black / Leather Flat woven

TPU and cloth combination





Seatback band

Grey headlining















Beige headlining

Red Packages _____









Red / Leather

Seatback band

Black headlining

Wheels







18" alloy wheel + 215/45R tyres -Diamond Cut



18" alloy wheel + 215/45R tyres



16" alloy wheel + 205/60R tyres

Silver



Silver

16" steel wheel (with cover)+ 205/60R tyres

Exterior Colours



Beige interior

Techno Grey
[ACT]



Jazz Brown [OAT]



Icecap Blue [BAT]



Dandy Blue [BAS]







Grand White [WAA]

Space Black [LAK]

Features List

MECHANICAL

128ps 1.6-litre e-XGi160 petrol engine

115ps 1.6-litre e-XDi160 diesel engine

Active AWD with lock mode

6-speed manual transmission with gear change indicator

6-speed automatic transmission with manual gear change selection

Macpherson strut front suspension

Torsion-beam rear suspension (2WD)

Multi-link rear suspension (AWD)

Electric power steering

Voltage stabiliser (regulation region only)

Fuel tank - 47 litre capacity

Smart steer system (normal, comfort and sport Mode)

Idle, stop & go (ISG) system with manual transmission

APPEARANCE

Piano-black radiator grille

Bright chrome molding on belt line and bonnet edge

Solar controlled glass - windscreen and front door windows

Privacy glass for rear door windows and tailgate

Fashionable roof rails

Sporty rear spoiler with high mounted LED stop lamp

18" alloy wheels with 215/45R tyres - diamond cut

18" allov wheels with 215/45R tyres

16" alloy wheels with 205/60R tyres

16" steel wheels with 205/60R tyres

Tyre repair kit

125/80R16 emergency spare tyre

Full-sized spare tyre

Leather steering wheel cover

Urethane steering wheel cover

Leather-covered gear knob

Urethane-covered gear knob

Silver accented instrument panel with beige and black interior

Silver and red accented instrument panel with red interior

Floor mats

Projection headlamps

Level adjustable projection headlamps

Level adjustable HID headlamps

LED daytime running lamps

Rear combination lamp with LFD

Side repeater on the fender

Two-tone lower mouldings

Exterior door handles in body colour

Hybrid wiper blades

Interior door handles in chrome

Interior door handles in silver (standard)

Stainless steel front door scuff

PVC front door scuff (standard)

Organ type accelerator pedal

Two-tone exterior (optional)

Mood lighting on door trim and central fascia

SEATING

6-way powered driver's seat

Height adjustable driver's seat

60:40 split folding rear seats

Leather upholstery - rear seats with fold down central armrest

Red-coloured leather upholstery

Thermoplastic polyurethane (TPU) and cloth combination upholstery

Woven cloth upholstery

Ventilated driver's seat

Heated front seats

Adjustable front seat headrests

CLIMATE CONTROL

temperature sensor and digital display

Positive temperature coefficient (PTC) heater with diesel engine

CONVENIENCE

Super vision instrument cluster with a choice of six back liaht colour options

Conventional instrument cluster (standard)

LFD repeaters on exterior mirrors

LED repeater on fender (standard)

Electronic cruise control

2-DIN audio system with MP3 player and iPod / iPhone connector (with RDS)

7" high-resolution touch screen with audio streaming and link to rearview camera

TomTom navigation system with 7" display rearview camera and audio streaming (EU region only)

USB memory slot, Aux. port and HDMI port

Bluetooth hands-free

Roof-mounted pole antenna

Heated rear window with defrost timer

Powered safety sunroof - slide & tilt - and roof blind

Safety power window on driver side

Remote keyless entry system with folding key and panic alarm

Dual smart key with electronic steering column lock

Six speakers, including two tweeters for high level sound output

Steering wheel-mounted audio controls

Trip computer with outside temperature gauge

12V DC power outlets beneath the instrument panel and in the cargo room

Exterior mirrors - electrically adjusted, folded & heated

Automatic headlamp activation and rain sensing wipers

Portable ashtray

Keyhole illumination

Digital clock

Dual gas-filled tailgate struts

Centre storage console

Tailgate mounted handgrip for easy closing

Cup holders on the front console

Sun visors with illuminated vanity mirror

Sun visor vanity mirror (standard)

Toolbox in the cargo room

Electronic tailgate release

Tilting steering wheel

Heated steering wheel cover

SAFETY

Reinforced monocoque body structure

Door impact beams for optimal protection from side effect

Front airbags for driver and passenger

Safety belt load limiters and dual pre-tensioners

Curtain airbags front and rear

Side airbags for first row

Knee airbag for driver

Airbag On / Off switch for front passenger

Rear parking sensors

Front parking sensors

4-channel anti-lock braking system

Electronic Stability Programme with hydraulic brake assist,

hill start assist, and active roll-over protection

Emergency stop signals

Ventilated front disc brakes

Rear disc brakes

Front fog lamps

Rear fog lamp

Door-mounted courtesy lights

Immobiliser anti-theft system

Intermittent rear window wiper and washer

Hand-operated parking brake

Childproof safety locks

Automatic speed-sensing door locks

Height-adjustable safety belt (front)

Reminder alarm with speed-sensing feature for front and rear safety belts

3-point central rear safety belt

ISO-FIX and tether anchorage for child seat

Flectro-chromatic rearview mirror

Tyre pressure monitoring system

Visual VIN

Fully automatic air conditioning with dual zone,

Manual air conditioning (standard)

Rear heating duct to optimise climate control throughout


Luggage cover and load net


Technical Data

ENGINE				PETROL 1.6L(128ps)				DIESEL 1.6L(115ps)				
DRIVEN WHEELS				2WD AV			/D	2WD AWD			/D	
TRANSMISSION				6MT	6AT	6MT	6AT	6MT	6AT	6MT	6AT	
	Overall length mm		mm	4,202				4,202				
DIMENSIONS	Overall width		mm	1,798				1,798				
	Overall height		mm	1,590 (1,600: with roof rack)				1,590 (1,600: with roof rack)				
	Wheelbase		mm	2,600				2,600				
	Tread Front		mm	1,555				1,555				
	Heau	Rear	mm	1,555				1,555				
	Overhang	Front	mm	865				865				
	Overriang	Rear	mm	737				737				
	Approach angle		degree	20.5				20.5				
	Departure angle		degree	28.0				28.0				
	Ramp angle		degree	17.0				17.0				
	Min. clearance		mm	167				167				
	Min. turning radius		m	5.3				5.3				
WEIGHT	Gross vehicle weight		kg	1,810		1,900		1,920		2,0	2,010	
	Kerb weight		kg	1,270	1,300	1,370	1,400	1,355	1,390	1,455	1,480	
	Gross trailer weight Braked Unbraked		kg	1,000			1,500					
			kg	500				500				
ENGINE	Fuel		-	Petrol				Diesel				
	Fuel tank		L	47L				47L				
	Capacity		СС	1,597				1,597				
	Bore X stroke		mm	76 X 88				76 X 88				
	Compression ratio		-	10.5 : 1				15.5 : 1				
	Number of cylinders		-	4 in-line				4 in-line				
PERFORMANCE	Max. power		kW/rpm	94.1 / 6,000				84.6 / 3,400~4,000				
			ps/rpm	128 / 6,000				115/3,400~4,000				
	Max. torque		Nm/rpm	160 / 4,600				300 / 1,500~2,500				
			kg.m/rpm	16.3 / 4,600				30.6 / 1,500~2,500				
	Max. speed		km/h	181	175	181	175	175	172	175	172	
FUEL CONSUMPTION	CO ₂ (combined)		g/km	154 (149 with ISG)	167	162 (157 with ISG)	176	113 (109 with ISG)	146	123 (119 with ISG)	156	
	Combined		L/100km	6.6 (6.4 with ISG)	7.2	7.0 (6.8 with ISG)	7.6	4.3 (4.2 with ISG)	5.5	4.7 (4.5 with ISG)	5.9	
	Urban		L/100km	8.6 (8.2 with ISG)	9.8	9.1 (8.6 with ISG)	10.2	5.1 (4.8 with ISG)	7.4	5.5 (5.1 with ISG)	7.8	
	Extra urban		L/100km	5.5 (5.4 with ISG)	5.7	5.8 (5.7 with ISG)	6.1	3.9 (3.8 with ISG)	4.5	4.2 (4.2 with ISG)	4.9	

Dimensions







- * The fuel economy can vary according to road conditions or driver's habits.
- * The above technical data can vary slightly by regional certification requirements or sales specifications.

 * The petrol and diesel figures are based on the Euro 6 standard.

 * ISG: Idle stop and go system